

AUBURN CITY

SCHOOL SYSTEM SNAPSHOT: 2020 EDITION*
P.O. Box 3270 | Auburn, AL 36831 | (334) 887-2100

Superintendent Board Members Dr. Cristen Pratt Herring

Charles Smith, Dr. William T. Hutto, Jr., Melanie D. Chambless, Dr. Terry Jenkins, Kathy Powell

By the Numbers

	Schools ¹	12
Ų,	Students/ADM ²	8,571
14	Free & Reduced Lunch	27%
	Community Eligibility Program	18%
	Number of Route Buses ³	87
•	State-Funded Buses ⁴	97%
	Students Bused	4,455
	Full-Time Employees Teachers	1,016 536
	Principals/ Assistant Principals	28
	Counselors	21
	Librarians	13
	Other Certified Employees	35
	Support Personnel	383

¹ Schools with enrollment, including Alternative and Career Technical Education



\$6,521,436

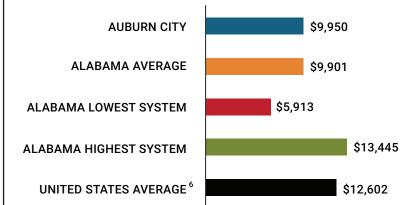
Cost of One Month's Operation 5



2.61

Number of Months Reserve Balance

Compare Your School System Total Per-Pupil Expenditures (PPE)



Auburn City

Per Pupil Expenditures

Federal PPE Rank 134
State PPE Rank 119

Local PPE Rank _____11



Per Pupil Expenditures among 137 systems

OVERALL SYSTEM RANK 58

² Average Daily Membership

 $^{^{\}rm 3}$ Data collected in FY16 and used for FY18 funding

 $^{^{\}rm 4}$ Percent of school system bus fleet renewal eligible for state funding

 $^{^{\}rm 5}$ Calculation excludes Transportation Fleet Renewal and Public School Fund Capital Outlay

 $^{^{\}rm 6}$ 2017-2018 NEA Rankings of the States

School System Revenue

How was your school system funded?¹

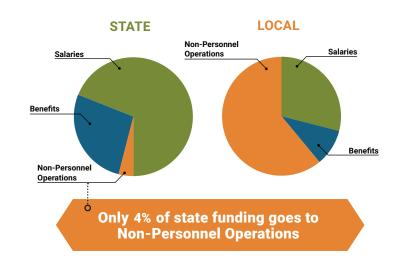


School System Spending

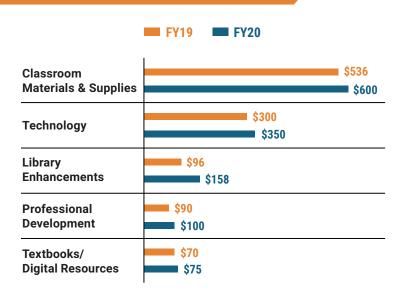
How did your school system spend state & local dollars?

STATE SPENDING ^{2,3}	LOCAL SPENDING ²
\$35,503,359	\$8,321,973
\$14,106,953	\$2,751,161
\$1,937,164	\$17,741,256
\$51,547,476	\$28,814,390
	\$35,503,359 \$14,106,953 \$1,937,164

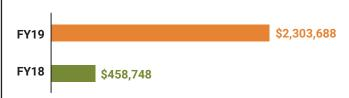
Revenues and expenditures may contain nominal variances



Instructional Support







⁴These one-time supplemental funds may be used for repairs and deferred maintenance, classroom instructional supplies, insurance for facilities, transportation, technology and school safety measures.

System Debt

DEBT PER STUDENT TOTAL DEBT⁵ \$1,170,697 \$137

⁵The debt totals in system audit reports may differ due to audit adjustments



Sally Smith, J.D. **Executive Director**

Lissa Tucker, J.D. Director of Government Relations 43 South Jackson Street Montgomery, Alabama 36104

1-800-562-0601 | AlabamaSchoolBoards.org

² Does not include debt service or capital outlay

³ Includes 10-mill match